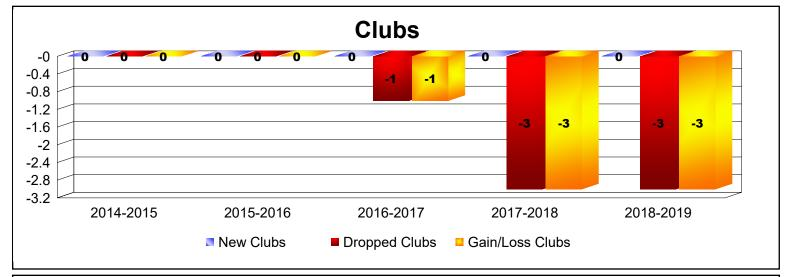
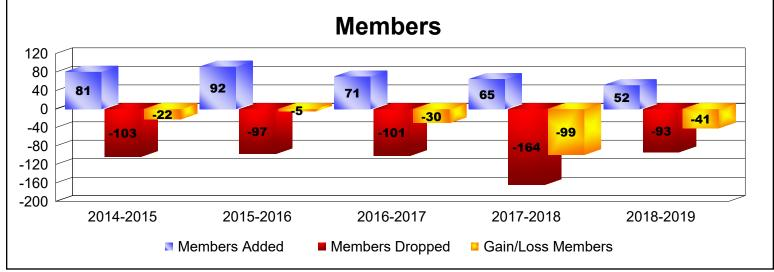
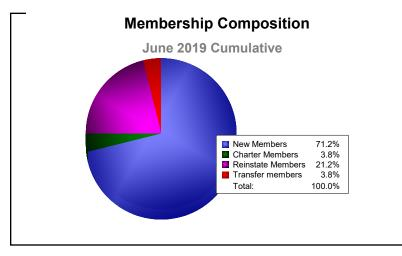
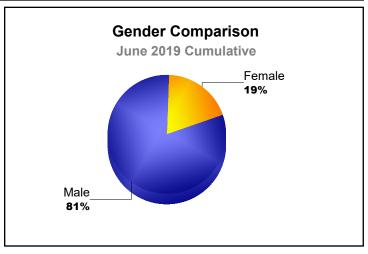
District 9 NW As of June 2019 Cumulative

Year	New Clubs	Dropped Clubs	Gain/ Loss Clubs	New Members	Charter Members	Reinstate Members	Transfer Members	Total Member Added	Total Members Dropped	Gain/ Loss Members
2014-2015	0	0	0	75	1	4	1	81	-103	-22
2015-2016	0	0	0	85	1	3	3	92	-97	-5
2016-2017	0	-1	-1	66	0	4	1	71	-101	-30
2017-2018	0	-3	-3	33	3	26	3	65	-164	-99
2018-2019	0	-3	-3	37	2	11	2	52	-93	-41
Average	0	-1	-1	59	1	10	2	72	-112	-39









MBR0065 Page 1 of 1 10/23/2019 1:29:27PM